

# WPN20R

## 20 Watt Regulated DC/DC Converter



- Operating Temperature Range: -40°C to +100°C
- Industry Standard Pinout
- Input and Output Filtering
- Low Profile Shell
- Single and Dual Outputs

- High Efficiency
- Remote On/Off Function
- Output Trim Function
- Zero Load Operation
- EN 60950, UL1950, C-UL, VDE Agency Approvals







The WPN20R series is a family of high performance DC/DC converters available in three input voltage ranges of 9-18V, 18-36V and 33-75V. The unit is housed in a space saving aluminum shell and combines low cost with high performance across all line and load conditions. The 300KHz switching frequency and forward converter topology provide excellent performance

across all line and load conditions in a space saving package. Other features include: full regulation down to zero load, under voltage lock-out, internal temperature shutdown, soft start, remote on/off and over current protection.

An output trim feature is provided, allowing the user to compensate for long line lengths. The WPN20R Series is

assembled using a fully automated process incorporating 100% surface mounted components for increased reliability.

Applications include: Telecommunications, Battery Powered Sytems, Process Control Equipment, Transportation Equipment and Distributed Power Systems.

#### PRODUCT SELECTION CHART

Specifications are at T<sub>4</sub> = +25°C nominal input voltage, rated output current unless otherwise specified.

	NOMINAL	RATED	OUTPUT CURRENT (A)		INPUT	
	INPUT	OUTPUT	MIN	NOM	CURRENT	EFFICIENCY
MODEL*	VOLTAGE (VDC)	VOLTAGE (VDC)	LOAD	LOAD	NOM LOAD	(%)
WPN20R12S03	12	3.3	0.0	6.00	2.00	82
WPN20R12S05	12	5.0	0.0	4.00	2.00	84
WPN20R12S12	12	12.0	0.0	1.66	2.00	86
WPN20R12S15	12	15.0	0.0	1.33	2.00	86
WPN20R12D05	12	±5.0	0.0	±2.00	2.00	84
WPN20R12D12	12	±12.0	0.0	±0.83	2.00	86
WPN20R12D15	12	±15.0	0.0	±0.67	2.00	86
WPN20R24S03	24	3.3	0.0	6.00	1.00	83
WPN20R24S05	24	5.0	0.0	4.00	1.00	84
WPN20R24S12	24	12.0	0.0	1.66	1.00	87
WPN20R24S15	24	15.0	0.0	1.33	1.00	87
WPN20R24D05	24	±5.0	0.0	±2.00	1.00	85
WPN20R24D12	24	±12.0	0.0	±0.83	1.00	87
WPN20R24D15	24	±15.0	0.0	±0.67	1.00	87
WPN20R48S03	48	3.3	0.0	6.00	0.50	83
WPN20R48S05	48	5.0	0.0	4.00	0.50	85
WPN20R48S12	48	12.0	0.0	1.66	0.50	88
WPN20R48S15	48	15.0	0.0	1.33	0.50	86
WPN20R48D05	48	±5.0	0.0	±2.00	0.50	85
WPN20R48D12	48	±12.0	0.0	±0.83	0.50	87
WPN20R48D15	48	±15.0	0.0	±0.67	0.50	87

NOTE: Other input to output voltages may be available. Please consult factory.

WPN20R REV A 3/2000 Page 1

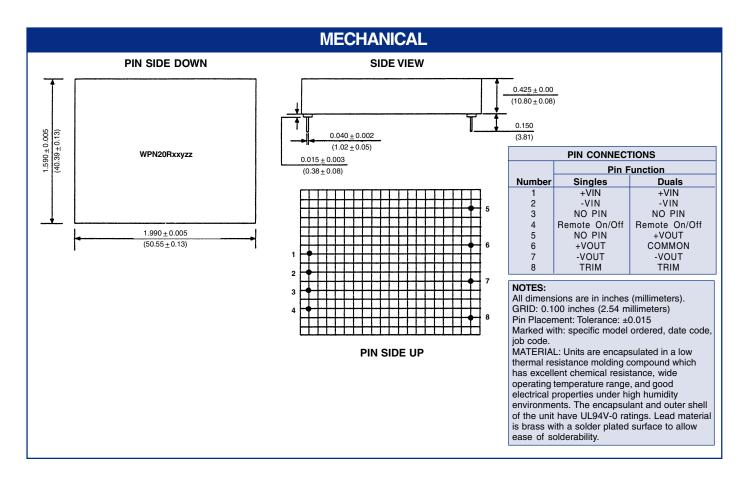
 $\begin{tabular}{ll} SPECIFICATIONS, ALL MODELS \\ Specifications are at $T_A=+25^{\circ}$C nominal input voltage, rated output current unless otherwise specified. \end{tabular}$ 

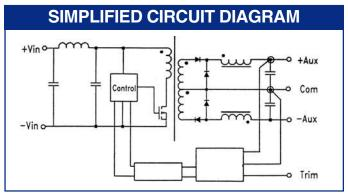
	PARAMETER	CONDITIONS	MIN	TYP	MAX	UNITS
	INPUT					
5	Voltage Range		9	12	18	VDC
INPUT			18	24	36	VDC
_			33	48	75	VDC
	Reflected Ripple Current	All Input Ranges			50	mApk-pk
	INPUT CONTROL	·				
	Temperature Shutdown	Case	105		115	°C
	Temperature Hysteresis			10		∞
	Quiescent Standby Current	Current Into + V <sub>IN</sub>		8	10	mA
	Undervoltage Control	See Attached Plots				
<b>⊢</b>	OUTPUT					
OUTPUT	ISOLATION					
5	Rated Voltage		1500			VDC
ō	Test Voltage	60Hz, 10 Seconds	1500			VDC
	Resistance			10		GW
	Capacitance			400		pF
	Leakage Current			30		mArms
	Rated Power				20	W
	Voltage Setpoint Accuracy				±1.5	%
	Temperature Coefficient				±0.005	%/°C
	Line Regulation					
	Singles	High Line to Low Line			±0.1	%
7	Duals	High Line to Low Line			±0.5	%
<u>~</u>	Load Regulation					
뿔	Singles	Mn Load to Nom. Load			±0.5	%
GENERAL	Duals	Mn Load to Nom. Load			±2.0	%
	Ripple & Noise					
	Single Outputs	BW = 5Hz to 20MHz		60	100	mVp-p
	Dual Outputs	BW = 5Hz to 20MHz		50	100	mVp-p
	Output Adjust Range	See Attached Plots				
	Short Circuit and Overcurrent Protect	ion Continuous				
	Max Capacitive Load			550		mF/A
	GENERAL					
	Switching Frequency			300		KHz
	MTTF per ML-HDBK-217	Circuit Stress Method				
		A = +25° Unmodified Database		1,400,000		Hr
	Package Weight			32		g
	TEMPERATURE					
	Specification	Case	-40		+ 85	∞
	Operation	Case	-40		+ 85	∞
	Storage		-55		+125	∞

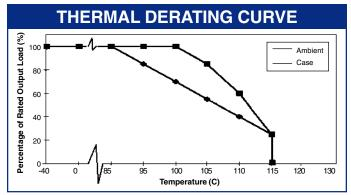
REMOTE ON/OFF	
Logic Compatibility	Open Collector TTL
EC On	Open Circuit
EC Off	< 0.7V
Shutdown Idle Current	8mA

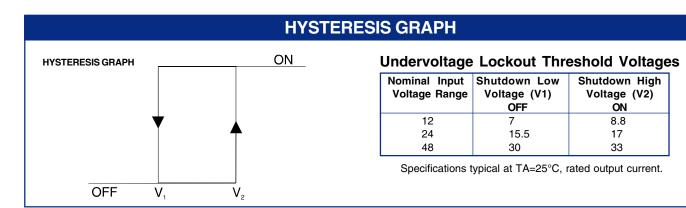
ORDERING INFORMATION
Device Family
Model Number  xx = Input Range, e.g. 48V  y = Number of Outputs (S=single; D=dual)  zz = Output Voltage, e.g. '05' for 5V

Page 2 WPN20R REV A 3/2000



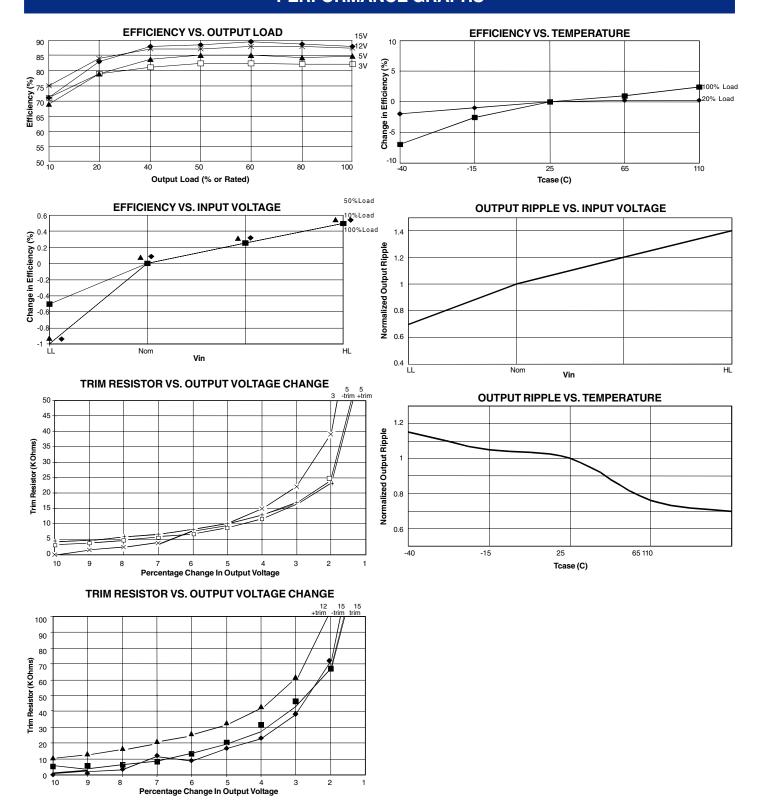






WPN20R REV A 3/2000 Page 3

### **PERFORMANCE GRAPHS**



Power Electronics Division, United States 3400 E Britannia Drive, Tucson, Arizona 85706 Tel: 800.547.2537 Fax: 520.770.9369 C&D Technologies, (NCL)
Milton Keynes MK14 5BU UK
Tel: +44 (0)1908 615232 Fax: +44 (0)1908 617545

Any data, prices, descriptions or specifications presented herein are subject to revision by C&D Technologies, Inc. without notice. While such information is believed to be accurate as indicated herein, C&D Technologies, Inc. makes no warranty and hereby disclaims all warranties, express or implied, with regard to the accuracy or completeness of such information. Further, because the product(s) featured herein may be used under conditions beyond its control, C&D Technologies, Inc. hereby disclaims all warranties, either express or implied, concerning the fitness or suitability of such product(s) for any particular use or in any specific application or arising from any course of dealing or usage of trade. The user is solely responsible for determining the suitability of the product(s) featured herein for user's intended purpose and in user's specific application. C&D Technologies, Inc. does not warrant or recommend that any of its products be used in any life support or aviation or aerospace applications.